

DESCRIPTION

2-Way Solenoid Valve – General Purpose Normally Open – Servo-Pilotted Diaphragm Needs Differential Pressure to Operate Connection 3/8" to 2" NPT

APPLICATION

Water - Air - Gas - Liquids - Low Viscosity Oils

- Misting
- Irrigation
- Air Dryers
- Water Treatment

FEATURES

Minimum Differential Pressure 10 PSI Nitrile Servo Operated Diaphragm Maximum Allowable Pressure: 250 PSI Maximum Fluid Viscosity 25cSt (mm ²/s)


Ambient Temperature: with class F coil 14°F +131°F

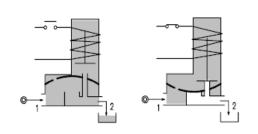
with class H coil 14°F +176°F

NOTES

Mounting Position with Coil Vertically Up top Oils: Max. Pressure 190 PSI

OPTIONALS Surface Treatment in Chemical Nickel





CODE	Connection H	Connection Hole KV NPT mm m³/h	KV	Differential Pressure PSI		Nominal Power		Coil		Caallaa	Temp.		
CODE	NPT		m³/h		Max		AC	VA	DC			Sealing	Field F°
				Min	AC	DC	Start- up	Regime	Watts	Туре	Width		•
S323C	3/8"	12	3.5	10	230	230	40	30	27	5	36	NBR=O FPM=K	14 +194 14 +284
S323D	1/2"	12	3.8	10	230	230	40	30	27	5	36		
S323E	3/4"	20	6.5	10	230	230	40	30	27	5	36		
S323F	1"	25	10.2	10	230	230	40	30	27	5	36		
S323G	1 1/4"	32	16	10	230	230	40	30	27	5	36		
S323H	1 1/2"	40	0	10	230	230	40	30	27	5	36		
S323I	2"	50	41	10	230	230	40	30	27	5	36		

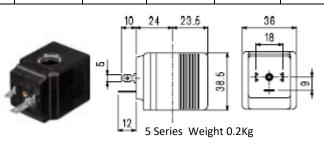
Seat material	*Nitrile = O	FPM = K		
Temperature Field	14 to 194°F	14 to 284°F		
	Water, air, light oils. Neutral	Gasoline, naphtha, aromatics,		
Applications	gases. Kerosene. Low and	benzene, etc. Hot gases. High		
	medium vacuum.	vacuum. Diesel oil.		

*Nitrile floating diaphragm.

Please contact your sales team for other seat materials.



COIL	Direct Curre	nt Voltage		ng Current z Voltage	Electrical Connector	Connector	
	12	24	110	220	Connector		
Type 52 Width 36	B52H-COIL	B52W-COIL	B522-COIL	B52Y-COIL	DIN 43650A	PG11 code 10349060	



DESCRIPTIONInsulation Class

Series 5=F

Voltage Tolerance AC +15% - 10% DC +/- 10%

IP65 with Mounted Connector

ED100%

OPTIONAL

Insulation Class H Special voltage/power

PARTS LIST

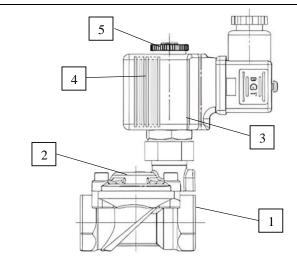
- 1. Valve Body
- 2. Valve Cover
- 3. Solenoid
- 4. Coil
- 5. Coil Fixing Thread

CONSTRUCTION

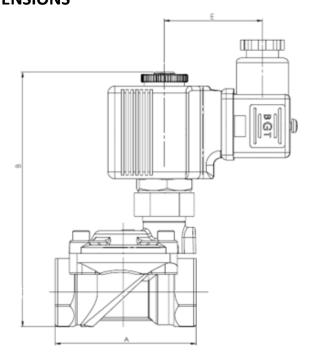
Body Forged Brass

Guide Tube Brass

Mobile and Fixed Core Stainless Steel
Spring Stainless Steel
Seal NBR – FPM



DIMENSIONS



Connection	а	b	е	Type 52	Weight Kg
3/8" NPT	59	107	42	36	0.68
1/2" NPT	59	107	42	36	0.63
3/4" NPT	75	118	42	36	1.02
1" NPT	96	125	42	36	1.50
1 ¼" NPT	131	150	42	36	3.10
1 ½" NPT	131	150	42	36	2.90
2" NPT	165	165	42	36	4.10